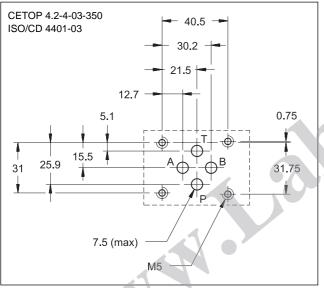




MOUNTING INTERFACE



CONFIGURATIONS (see Hydraulic symbols table)

- MVR-SP: check valve on line P.
- MVR-ST: check valve on line T.
- MVR-SPT: check valve on lines P and T.
- MVR-SA: check valve on line A.
- MVR-SB: check valve on line B.

PERFORMANCE RATINGS (measured with mineral oil of viscosity 36cSt at 50°C)

		,
Maximum operating pressure Check valve cracking pressure	bar bar	350 3,5 - 0,5 - 5,2
Maximum flow rate in the controlled lines Maximum flow rate in the free lines	l/min l/min	50 75
Ambient temperature range	°C	-20 ÷ +50
Fluid temperature range	°C	-20 ÷ +80
Fluid viscosity range	cSt	10 ÷ 400
Recommended viscosity	cSt	25
Degree of fluid contamination	According to NAS 1638 class 10	
Mass	kg	1

MVR DIRECT CHECK VALVE SERIES 51

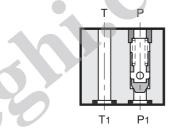
MODULAR VERSION

CETOP 03

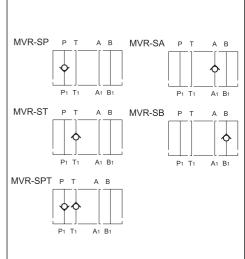
p max 350 bar

Q max (see performance ratings table)

OPERATING PRINCIPLE



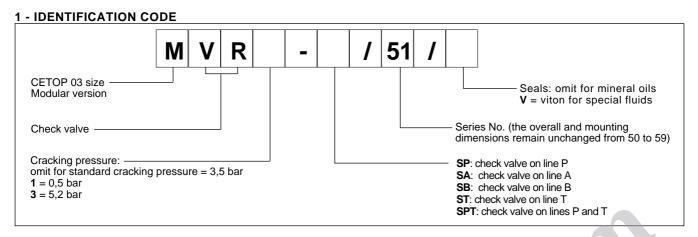
- The MVR valve is a direct check valve made as a modular version with mounting surface according to the CETOP and ISO standards.
- It is used to avoid oil return flows, spontaneous emptying of lines or when the generation of back pressure is desired.
- It can be assembled quickly under the CETOP 03 directional solenoid valves without use of pipes, using suitable tie-rods or bolts.
- It is available in versions with the check valve only on line P, or line T, or on both lines.



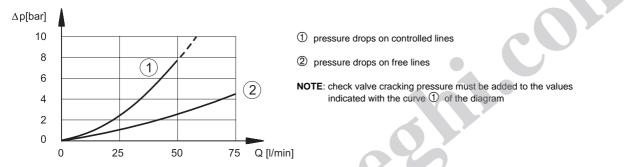
HYDRAULIC SYMBOLS



MVR SERIES 51



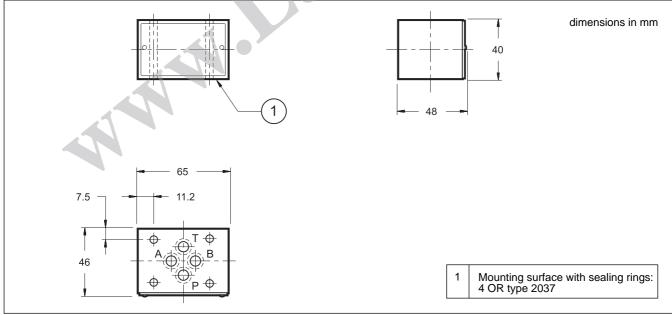
2 - CHARACTERISTIC CURVES (values obtained with viscosity of 36 cSt at 50°C)



3 - HYDRAULIC FLUIDS

Use mineral oil-based hydraulic fluids, with the addition of suitable anti-frothing and anti-oxidizing agents. For the use of other types (water glycol, phosphate esters and others), please consult our technical department.

4 - OVERALL AND MOUNTING DIMENSIONS





DUPLOMATIC OLEODINAMICA SpA

20025 LEGNANO (MI) - P.le Bozzi, 1 / Via Edison Tel. 0331/472111 - Fax 0331/548328